"PARIGI" **JERSEY**

CAREZZA yarn



MATERIALS ADRIAFIL YARNS

MATERIALS REQUIRED

250 g. yarn **Carezza** yarn cream no. 11 worked double. Knitting needles no. 10. Double-tip cable needle. Tapestry needle.

SIZE: 40 (42-44)

PATTERN STITCHES

Elastic rib Knit stitch Purl stitch

Diamond motifs "A" and "B": follow charge taking into account

incr. 2 sts. leftwise A: stand off 1 st. on cable needle in front of work, p1, knit up standing stitches
 incr. 2 sts. leftwise B: knit second row on left needle passing right needle behind stitch 1 without dropping the rem. stitches, knit up first stitches.

incr. 2 sts. rightwise A: stand off 1 st. on cable needle at back of work, k1, purl standing stitch
incr. 2 sts. rightwise B: knit up second st. on left needle passing

right needle in front of first st. without dropping the sts., knit up first

Bobble (work on 1 initial st): in the same base st. work 3 sts. namely k1, p1 and then k1; turn work, p3; turn work over, k3 tog.

GAUGE

10x10 cm. with knitting needles no. 10, with yarn worked double and different pattern stitches= 8.5 sts. and 11 rows.

WORKING INSTRUCTIONS

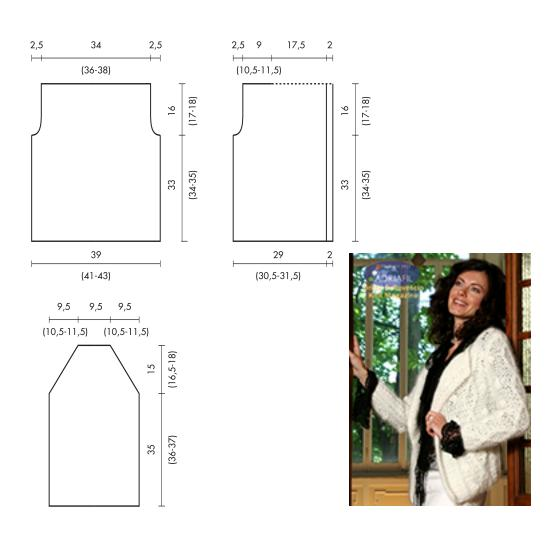
Back: with the yarn worked double, cast on 33 (35-37) sts. and work: 2 (3-4) sts. in purl st, k1, 27 sts. for the diamond motif "A" following the chart, k1, p2 (3-4). When work measures 33 (34-35) cm. to shape the armholes bind off on sides 1 st. every 2 rows 2 times. When work measures 16 (17-18) cm. from beg. of armholes, bind off all the rem. stitches. **Right front:** with yarn worked double cast on 29 (30-31) sts. and work: 4 sts. in elastic rib (buttoning edge), p5, k1, 16 sts. for the diamond motif "B" following the chart, k1,p2 (3-4). When work measures 33 (34-35) cm. to shape the armholes on left of work in same way as back. When work measures 49 (51-53) cm. on left of work 8 (9-10) sts. for the shoulder. Stand off the 19 sts. rem. for collar.

Left front: work to match right front.

Sleeves: with yarn worked double, cast on 24 (26-28) sts. and work : p3 (4-5), k1, 16 sts. for the diamon motif "B" following the chart, k1, p3 (4-5). When work measures 35 (36-37) cm. to shape the armholes, bind off on sides 1 st. every 2 rows 8 (9-10) times. When work measures 15 (16,5-18) cm. from beg. of armholes, bind off the rem. 8 stitches.

MAKE UP AND FINISH

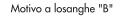
Sew shoulders. With yarn worked doubled pick up the 19 standing sts. of the right front, 17 (19-21) sts. along the back neckline, the 19 standing sts. of the left front; for the collar work: 4 sts. in elastic rib (right buttoning edge), p5, slip 1, knit 1 pass slipped st. over, p2 tog. twice, k1, p2, p19 (21-23)., p2 tog., k1, p2 tog. twice, k2 tog., p5, 4 sts. in elastic rib (left buttoning edge). When work measurs 9 cm. from beg. of collar, bind off all the sts. loosely. Join and sew on the sleeves. Sew up the sides.

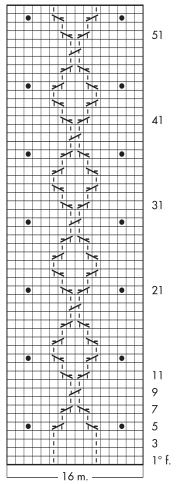


"PARIGI" JERSEY

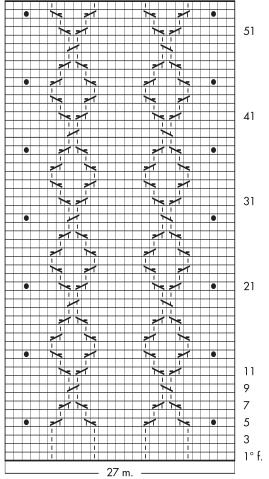
CAREZZA yarn







Motivo a losanghe "A"



□ = 1 m. a m. ras. rov.
 □ = 2 m. incr. a sinistra A
 □ = 2 m. incr. a sinistra B
 □ = 2 m. incr. a destra A
 □ = 1 nocciolina
 Ogni quadretto corrisponde a 1 m. e a 1 f.

= 1 m. a m. ras. dir.